
S1930E/1932E

SLAB SCISSOR LIFTS



- Self-propelled electric micro scissor lifts
- Compact and nimble
- Drives through a standard doorway
- Rated for outdoor use
- Easy to use and maintain



SLAB SCISSOR LIFTS

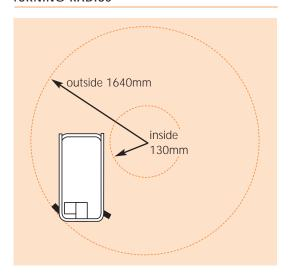
DIMENSIONS	\$1930E	\$1932E
Max. working height	7.6m	7.6m
Max. platform height (A)	5.6m	5.6m
Platform size - inside (stowed)	0.64 x 1.56m	0.64 x 1.56m
Platform size - inside (extended)	0.64 x 2.44m	0.64 x 2.44m
Deck extension length	0.88m	0.88m
Overall width (D)	0.76m	0.81m
Overall length (C)	1.85m	1.85m
Stowed height (B)	1.97m	1.97m
Wheelbase	1.37m	1.37m
Ground clearance (stowed)	63mm	63mm
Ground clearance (elevated)	19mm	19mm

PERFORMANCE				
Platform capacity (SWL)	227kg	227kg		
Max. operating wind speed (1 person on platform)	12.5m/s	12.5m/s		
Max. drive height	5.6m	5.6m		
Max. drive speed (stowed)	3.2km/h	3.2km/h		
Max. drive speed (elevated)	0.6km/h	0.6km/h		
Raise/lower time	20/26 seconds	20/26 seconds		
Gradeability	25%	25%		
Inside turning radius	0.13m	0.13m		
Outside turning radius	1.64m	1.64m		
Tyres		305mm x 102mm non-marking solid rubber		
Controls	proportional	proportional		
Drive system	2 wheel drive	2 wheel drive		

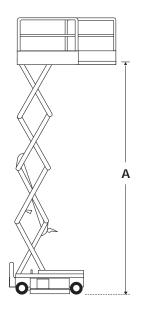
POWER	
Power source	4 x 6V 220 amp hour batteries
Charger	90 - 240V, 25 amp

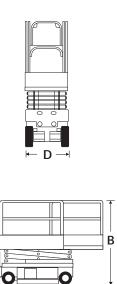
WEIGHT		
Gross weight	1,527kg	1,570kg

TURNING RADIUS



S1930E/1932E





STANDARD FEATURES

- Pothole protection system
- Non-marking tyres
- Proportional controls
- 0.8m extension deck
- Power line to platform (no sockets)
- Approved for outdoor use with one person on platform
- Swing-out service trays
- Hour meter
- 2º level sensor with drive/lift interlock
- CE approved

OPTIONS

- Special paint colours
- Flashing amber beacon
- 110V AC 900W inverter or generator
- Dual lanyard anchorage point

Ssnorkel

2/26 Redfern Street, Wetherill Park, NSW 2164, Australia t: +61 1300 900 700

e: sales.au@snorkellifts.com